

Call either number (they both go to the same office)



8' x 7' Garage Door Catalog

This catalog contains pricing for our favorite garage door options from the top garage door manufacturers in America, including Clopay, CHI and Amarr.

All Pricing in This Catalog Includes:

- 1 Equipment the equipment listed and related installation materials
- 2 Installation a neat, safe, durable, professional installation under standard conditions
- 3 New Tracks and Hardware including new springs, rollers, pulleys, cables, etc
- 4 Heavy Duty Hardware no cheap plastic rollers, no light gauge hinges on 3-layer+ doors
- 5 Vinyl Trim new vinyl weather-stripping around the top and sides of doors
- 6 Removal and Disposal we take down and cart away your old equipment
- 7 Top Section Reinforcement to properly secure a new or existing opener to new door
- 8 Interior Side Lock to lock your door in case of emergency
- 9 Sales Tax with a signed NJ ST-8 form, we don't neeed to collect any sales tax!

Pricing In This Catalog is For These Quantities and Options:

| Door Qty | Size of Door |
|----------|--------------|
| 2 | 8' x 7' |

| Opener Qty | Opener Model |
|------------|--------------|
| 2 | 87504 |

| Payment Method |
|------------------|
| Cash, Check, ACH |

Fach Subtotal

These Are Your Openers and Extras Prices

| | | | ou.ococu. |
|---|--|--------------|-----------|
| 2 | Liftmaster 87504 Belt-Drive Opener w/ Camera, Battery Backup, LED Lights | \$635 | \$1,270 |
| 1 | Liftmaster brand outside keyless number pad | \$40 | \$40 |
| 1 | Multiple door and opener discount | -\$140 | -\$140 |
| | Total Added Price for Openers, Extras | \$1 , | ,170 |

Pricing in This Catalog Represents Our Best Attempt to Give 100% Accurate, All-In Pricing

But spec's and prices are subject to change. Some issues, such as extra low ceilings might increase your cost. We'll lock down pricing with an accurate, complete estimate after visiting your house to measure and inspect.



Call either number (they both go to the same office)

Clopay Premium Series Garage Doors

3-Layer (Steel + Insulation + Steel) Raised Panel Doors

R-valu

6.5-18.4

Most (maybe 85%) of the houses in NJ have steel raised panel doors. Clopay Premium Series steel raised panel doors are strong, durable, 3-layer doors and come with their "elegant" panel design - the nicest-looking on the market. When you get them with upgraded hardware (not big-box-store hardware!) these doors are the best in class. Choose short or long panel - no difference in price.



8' x 7' Pricing with Decorative Insert Series Windows*

| Door | Description | Installed | Subtot | al | Openers, | Total Job |
|---------|--|-------------------|----------|----|----------|-----------|
| Model | Description | Door Price | (Price x | 2) | Extras | Price |
| 4050 | 1-3/8" thick, polystyrene insulation, r-value = 6.5 | \$1,500 | \$3,00 | 0 | \$1,170 | \$4,170 |
| 4300 | 2" thick, polystyrene insulation, r-value = 9.0 | \$1,550 | \$3,10 | 0 | \$1,170 | \$4,270 |
| 9130 | 1-3/8" thick, polyurethane insulation r-value = 12.9 | \$1,675 | \$3,35 | 0 | \$1,170 | \$4,520 |
| 9200 | 2" thick, polyurethane, r-value = 18.4 | \$1,775 | \$3,55 | 0 | \$1,170 | \$4,720 |
| Long pa | Long panel doors have different model numbers. Prices do not change. | | | | | ce ^ |

Sample Looks (Clopay Premium Series w/ Decorative Insert Series Windows):



Short Panel w/ Charleston 508

Short Panel w/ Colonial 509

Short Panel w/ Prairie 510

^{*}Prices on polyurethane doors w/ windows on this page include upgraded double-pane insulated glass:)



Call either number (they both go to the same office)


Sample Looks (Clopay Premium w/ Decorative Insert Series Windows, Continued):



Short Panel w/ Sunset 603

Long Panel w/ Stockton 612

Long Panel w/ Prairie 610



Short Panel w/ Charleston 608

Short Panel w/ Sunset 503

Long Panel w/ Madison Arch 613

For more design options, visit:

www.doorsdoneright.net/raised-panel-door-looks/

Questions about r-values? Visit:

www.doorsdoneright.net/r

Questions about 1-layer, 2-layer and 3-layer doors? Visit:

www.doorsdoneright.net/layers

To See What These Doors Look Like in Real Life, Visit:

www.doorsdoneright.net/installs

Interested in a different opener or adding one? Visit:

The last page of this catalog, or: www.doorsdoneright.net/new-garage-door-openers/

For even more information, visit:

www.doorsdoneright.net/faqs/



Call either number (they both go to the same office)

8' x 7' Pricing without Windows (Solid Door)

| Door | Description | Per | Subtotal | Openers, | Total Job |
|-------|---|---------|-------------|----------|-----------|
| Model | Description | Door | (Price x 2) | Extras | Price |
| 4050 | 1-3/8" thick, polystyrene insulation, r-value = 6.5 | \$1,275 | \$2,550 | \$1,170 | \$3,720 |
| 4300 | 2" thick, polystyrene insulation, r-value = 9.0 | \$1,325 | \$2,650 | \$1,170 | \$3,820 |
| 9130 | 1-3/8" thick, polyurethane insulation, r-value = 12.9 | \$1,325 | \$2,650 | \$1,170 | \$3,820 |
| 9200 | 2" thick, polyurethane, r-value = 18.4 | \$1,450 | \$2,900 | \$1,170 | \$4,070 |

Long panel doors have different model numbers. Prices do not change.

Total Job Price

Sample Looks (Clopay Premium Series - No Windows):



Short Panel - No Windows

Long Panel - No Windows


8' x 7' Pricing w/ Architectural Series (Larger, Richer-Looking) Windows*

| Door | Description | Per | Subtotal | Openers, | Total Job |
|-------|---|---------|-------------|----------|-----------|
| Model | Description | | (Price x 2) | Extras | Price |
| 4300 | 2" thick, polystyrene insulation, r-value = 9.0 | \$1,750 | \$3,500 | \$1,170 | \$4,670 |
| 9130 | 1/3/8" thick, polyurethane insulation, r-value = 12.9 | \$1,825 | \$3,650 | \$1,170 | \$4,820 |
| 9200 | 2" thick, polyurethane, r-value = 18.4 | \$1,950 | \$3,900 | \$1,170 | \$5,070 |
| | | | | | |

Long panel doors have different model numbers. Prices do not change.

Total Job Price ^

Sample Looks (Clopay Premium Series w/ Architectural Series Windows):



Long Panel - Long w/ Square Grilles

Short Panel - Arch2 w/ Grilles

Long Panel - Arch1 w/ Grilles

For more design options, visit:

http://www.doorsdoneright.net/raised-panel-door-looks/

^{*}Prices on polyurethane doors w/ windows on this page include upgraded double-pane insulated glass :)



Call either number (they both go to the same office)

Clopay Premium Series Colors



^{*}Premium finishes, which cost more. Not all colors available in all models. UG = Ultragrain woodtone.

Additional Cost to Base Price for Premium Finishes - Ultragrain and Black - Per Door

\$275

Additional Resources





We Carry All Major Manufacturers



And lots of smaller ones, too!

Premium Series: https://literature.clopay.com/pdf_files/RSDR-PREM3LAYERSS-13.pdf Ultragrain: https://literature.clopay.com/pdf_files/RSDR-ULTRAGRAIN-08.pdf

For more design options, visit:

http://www.doorsdoneright.net/raised-panel-door-looks/

Questions about r-values? Visit:

www.doorsdoneright.net/r

Questions about 1-layer, 2-layer and 3-layer doors? Visit:

www.doorsdoneright.net/layers

To See What These Doors Look Like in Real Life, Visit:

www.doorsdoneright.net/installs

Interested in a different opener or adding one? Visit:

The last page of this catalog, or: www.doorsdoneright.net/new-garage-door-openers/



Call either number (they both go to the same office)

CHI Brand Builder-Grade Doors

1-Layer (Steel) and 2-Layer (Steel + Insulation) Garage Doors

R-valu

0.0 - 7.94

When it comes to 1-layer (steel) and 2-layer (steel + insulation) raised panel garage doors, we think CHI is best-in-class. A nice panel design, quality finish and overall great manufacturing make these doors a great choice for a detached garage, a house flip, or to keep costs extra low. 1- and 2-layer doors are not as tough or quiet as 3-layer doors, but they should do the job, even over the long term.



8' x 7' Pricing with Windows and Designer Inserts

| Door Model | Description | Installed Door Price | Subtotal (Price x 2) | Openers, Extras | Total Job Price | | |
|---------------|---|-------------------------|-------------------------|--------------------|--------------------|--|--|
| 2250* | 2" thick, non-insulated, r-value = 0.0 | \$1,250 | \$2,500 | \$1,170 | \$3,670 | | |
| 2251* | 2" thick, 2-layer w/ vinyl back, r-value = 7.94 | \$1,400 | \$2,800 | \$1,170 | \$3,970 | | |
| *10000 | *Long panel doors have different model numbers. Drives do not shange. | | | | | | |

^{*}Long panel doors have different model numbers. Prices do not change.

Total Job Price ^

8' x 7' Pricing without Windows

| Door Model | Description | Per Door | Subtotal (Price x 2) | Openers, Extras | Total Job Price |
|---------------|---|----------|-------------------------|--------------------|--------------------|
| 2250* | 2" thick, non-insulated, r-value = 0.0 | \$1,025 | \$2,050 | \$1,170 | \$3,220 |
| 2251* | 2" thick, 2-layer w/ vinyl back, r-value = 7.94 | \$1,150 | \$2,300 | \$1,170 | \$3,470 |
| *Long p | anel doors have different model numbers. Prices d | | Total Job Pri | ce ^ | |


White Almond Sandstone Brown Bronze

Gray Evergreen Desert Tan Black



Call either number (they both go to the same office)


CHI Panel Options



Short Panel

Long Panel

CHI Window Options





Call either number (they both go to the same office)

Clopay 3-Layer Gallery Collection Garage Doors

3-Layer (Steel + Insulation + Steel) Carriage House Doors

R-value

6.5-18.4

These 3-layer carriage-house-style doors might look like they open out, but they are upward-acting, like standard doors. The designs are stamped into the steel, keeping them reasonably priced. Gallery Collection doors come with larger windows than doors in the same range from CHI and Amarr, so they're our #1 choice for stamped steel carriage house doors in standard colors. When you buy them with upgraded hardware (not big-box-store hardware!) these are top quality, no-maintenance, very durable, highly attractive doors.



8' x 7' Pricing with Clear DSB Windows in Standard Colors*

| Door | Description | Installed | Subto | otal | Openers, | Total Job |
|---------|--|------------|--------|------|----------|-----------|
| Model | Description | Door Price | (Price | x 2) | Extras | Price |
| GD1SP | 1-3/8" thick, polystyrene insulation, r-value = 6.5 | \$1,750 | \$3,5 | 00 | \$1,170 | \$4,670 |
| GD2SP | 2" thick, polystyrene insulation, r-value = 9.0 | \$1,775 | \$3,5 | 50 | \$1,170 | \$4,720 |
| GD1SU | 1-3/8" thick, polyurethane insulation, r-value = 12.9 | \$1,950 | \$3,9 | 00 | \$1,170 | \$5,070 |
| GD2SU | 2" thick, polyurethane insulation, r-value = 18.4 | \$2,025 | \$4,0 | 50 | \$1,170 | \$5,220 |
| Long pa | Long panel doors have different model numbers. Prices do not change. | | | | | ce ^ |

Clopay 3-Layer Gallery Collection Sample Looks



Long w/ Square Grilles Windows

Arch1 w/ Grilles Windows

Short w/ Square Grilles Windows

^{*}Prices on polyurethane doors w/ windows on this page include upgraded double-pane insulated glass:)



Call either number (they both go to the same office)

Clopay 3-Layer Gallery Collection Sample Looks, Continued



For more design options, visit:

www.doorsdoneright.net/cg

*These doors cost less without windows

NEW! Clopay Brand Bridgeport Recessed Panel Doors



Narrow Panel - Arch2 w/ Grilles







Narrow Panel - Long w/ Square Grilles

8' x 7' Pricing with Clear DSB Windows in Standard Colors*

| Door Model | Description | Installed Door Price | Subtotal (Price x 2) | • | Total Job Price |
|---------------|---|----------------------|----------------------|---------|--------------------|
| BD1NU | 1-3/8" thick, polyurethane insulation, r-value = 12.9 | \$1,950 | \$3,900 | \$1,170 | \$5,070 |
| BD2NU | 2" thick, polyurethane insulation, r-value = 18.4 | \$2,025 | \$4,050 | \$1,170 | \$5,220 |

Long panel doors have different model numbers. Prices do not change.

Total Job Price ^



Call either number (they both go to the same office)

Amarr Brand Hillcrest Value Stamped Steel Carriage Doors

1-, 2- and 3-Layer (Steel + Insulation + Steel) Carriage Doors

R-valu

0.0-9.05

These 3-layer carriage-house-style doors might look like they open out, but they are upward-acting, like standard doors. The designs are stamped into the steel, keeping them reasonably priced. The windows in this line are smaller than similar models from Clopay and CHI, which negatively impacts the overall look in our opinion, but Amarr does have some really great panel designs that no one else has. Buy them from us with upgraded hardware - not big-box-store hardware!



8' x 7' Pricing with Clear Windows in Any Standard Color

| Door | Description | Installed | Subtotal | Openers, | Total Job |
|----------|---|------------|---------------|----------|-----------|
| Model | Description | Door Price | (Price x 2) | Extras | Price |
| HC1000 | 1-Layer, non-insulated, r-value = 0 | \$1,300 | \$2,600 | \$1,170 | \$3,770 |
| HC2000 | 2-layer, polystyrene (no steel backer), r-value = 6.64 | \$1,500 | \$3,000 | \$1,170 | \$4,170 |
| HC3138 | 3-layer, 1-3/8" thick, polystyrene, r-value = 6.48 | \$1,625 | \$3,250 | \$1,170 | \$4,420 |
| HC3000 | 3-layer, 2" thick, polystyrene, r-value = 9.05 | \$1,675 | \$3,350 | \$1,170 | \$4,520 |
| Actual n | nodel names: Hillcrest 1000, Hillcrest 2000, Hillcrest 31 | 3000 | Total Job Pri | ce ^ | |

Amarr Brand Hillcrest Doors w/ Windows Sample Looks







Short Beadboard | Moonlite Windows

Long Beadboard | Stockton Windows

Recessed Panel | Thames Windows



Call either number (they both go to the same office)

Amarr Brand Hillcrest Doors w/ Windows Sample Looks, Continued



Long Beadboard | Waterford Windows

Recessed Panel | Cascade Windows

Recessed Panel | Arched Thames

Panel and window designs can be mixed and matched. For more info, visit www.doorsdoneright.net/hillcrest

8' x 7' Pricing Without Windows in Any Standard Color

| Door | Description | Installed | Subtotal | Openers, | Total Job | | |
|----------|--|------------|-------------|----------|-----------|--|--|
| Model | Description | Door Price | (Price x 2) | Extras | Price | | |
| HC1000 | 1-Layer, non-insulated, r-value = 0 | \$1,100 | \$2,200 | \$1,170 | \$3,370 | | |
| HC2000 | 2-layer, polystyrene (no steel backer), r-value = 6.64 | \$1,250 | \$2,500 | \$1,170 | \$3,670 | | |
| HC3138 | 3-layer, 1-3/8" thick, polystyrene, r-value = 6.48 | \$1,400 | \$2,800 | \$1,170 | \$3,970 | | |
| HC3000 | 3-layer, 2" thick, polystyrene, r-value = 9.05 | \$1,450 | \$2,900 | \$1,170 | \$4,070 | | |
| Actual n | Actual model names: Hillcrest 1000, Hillcrest 2000, Hillcrest 3138, Hillcrest 3000 Total Job Price ^ | | | | | | |

Amarr Brand Hillcrest Doors Without Windows Sample Looks



Recessed Panel | Solid Top Section

Short Beadboard | Solid Top Section

Long Beadboard | Solid Top Section



Call either number (they both go to the same office)

Amarr Brand Classica Stamped Steel Carriage Doors

1-, 2- and 3-Layer (Steel + Insulation + Steel) Carriage Doors

R-valu

0.0-13.35

Amarr's line of Classica brand doors come in a variety of panel designs that other brands just don't do. From raised or recessed panels to "double XX" and "A" designs, these doors look incredibly nice, even if they are of average quality. These doors also come in 3 sections for most common heights, allowing them to do much larger windows. Our recommendation: if you love the design, a small sacrifice in quality is probably worth it.



8' x 7' Pricing On Amarr 1-, 2-, and 3-Layer Classica Doors

| Door | Description | Installed | Subtotal | Openers, | Total Job |
|----------|--|------------|-------------|--------------|-----------|
| Model | Description | Door Price | (Price x 2) | Extras | Price |
| C1000 | 1-Layer, non-insulated, r-value = 0 | \$1,800 | \$3,600 | \$1,170 | \$4,770 |
| C2000 | 2-layer, polystyrene (no steel backer), r-value = 6.64 | \$2,025 | \$4,050 | \$1,170 | \$5,220 |
| C3000 | 3-layer, 2" thick, polyurethane, r-value = 13.35 | \$2,425 | \$4,850 | \$1,170 | \$6,020 |
| Actual n | and I numbers are Classica 1000 Classica 2000 Classic | 2000 | - | otal Joh Pri | co A |

Actual model numbers are Classica 1000, Classica 2000, Classica 3000.

Amarr Classica 3000, Classica 2000 and Classica 1000 Sample Looks







Lucern w/ Seine Windows



Bordeaux w/ Thames Windows

Call either number (they both go to the same office)

Amarr Classica 3000, Classica 2000 and Classica 1000 Sample Looks, Continued



Northampton w/ Madeira Windows



Bordeaux w/ Seine Windows



Lucern w/ Madeira Windows



Lucern w/ Danube Windows



Bordeaux w/ Madeira Windows



Cortona w/ Danube Windows



Cortona w/ Seine Windows



Santiago w/ Seine Windows



Northampton w/ Rhine Windows



Lucern w/ Thames Windows



Northampton w/ Solid Arch Top*

*These doors cost less without windows



Call either number (they both go to the same office)

Clopay 3-Layer Gallery Collection w/ Ultragrain Finish

3-Layer (Steel + Insulation + Steel) Carriage House Doors

R-value

6.5-18.4

The beauty of stained wood without the upkeep. Clopay's Ultra-Grain® paint finish delivers the best of both worlds: the realistic look of natural wood with the low maintenance and energy efficiency of insulated steel. Unlike real wood, it's UV-resistant and impervious to moisture and won't fade, rot, split, shrink or crack, saving you and the environment material, energy and resources necessary to maintain or replace door components.




8' x 7' Pricing with Clear DSB Windows and Ultragrain Finish*

| Door | Description | Per Door | Dou Door | Subto | otal | Openers, | Total Job |
|---|---|----------|----------|-------|---------|----------|-----------|
| Model | Description | | (Price | x 2) | Extras | Price | |
| GD1SP | 1-3/8" thick, polystyrene insulation, r-value = 6.5 | \$2,025 | \$4,0 | 50 | \$1,170 | \$5,220 | |
| GD2SP | 2" thick, polystyrene insulation, r-value = 9.0 | \$2,050 | \$4,1 | .00 | \$1,170 | \$5,270 | |
| GD1SU | 1-3/8" thick, polyurethane insulation, r-value = 12.9 | \$2,225 | \$4,4 | 50 | \$1,170 | \$5,620 | |
| GD2SU | 2" thick, polyurethane insulation, r-value = 18.4 | \$2,300 | \$4,6 | 00 | \$1,170 | \$5,770 | |
| Long panel doors have different model numbers. Prices do not change. Total Job Price | | | | ce ^ | | | |

Clopay 3-Layer Gallery Collection Sample Looks







Medium Finish Dark Oak Walnut Oak

^{*}Prices on polyurethane doors w/ windows on this page include upgraded double-pane insulated glass:)



Call either number (they both go to the same office)

CHI Carriage House Doors w/ Accents Woodtones

3-Layer (Steel + Insulation + Steel) Stamped Carriage House

R-value

9.65-16.55

These 3-layer carriage-house-style doors might look like they open out, but they are upward-acting, like standard doors. The designs are stamped into the steel, keeping them reasonably priced. Accents woodtones are printed directly onto the door for a striking, beautiful and realistic wood look. One "board" with a lighter tone might be sitting right next to another one with a darker tint, not unlike what you might find in a contemporary piece of furniture. The faux wood grains line up with the emobssing on the panels for a one-of-a-kind, stylish look that no other brand can match.



8' x 7' Pricing: CHI Carriage Doors w/ Windows, Accents Woodtones*

| Door Model | Description | Per Door | Subtota (Price x 2 | | Total Job Price |
|---------------|--|----------|-----------------------|---------|--------------------|
| 5283 | 2" thick, polystyrene insulation, r-value = 9.65 | \$2,175 | \$4,350 | \$1,170 | \$5,520 |
| 5216 | 2" thick, polyurethane insulation, r-value = 16.55 | \$2,525 | \$5,050 | \$1,170 | \$6,220 |
| Long pa | Long panel doors have different model numbers. Prices do not change. | | | | ce ^ |

CHI Stamped Steel Carriage House Doors w/ Accents Woodtones Sample Looks







Driftwood | Arched Stockton



Walnut | Arched Madison

^{*}Prices on polyurethane doors w/ windows on this page include upgraded double-pane insulated glass:)



Call either number (they both go to the same office)

Clopay Coachman Overlay Carriage House Doors

4-Layer (Steel + Insulation + Steel + Overlay) Carriage Doors

R-value

6.5-18.4

For a beautiful, higher-end, more realistic-looking carriage house garage door, Clopay Coachman Collection garage doors are next-level. These doors start with a 3-layer (steel + insulation + steel) base door, then composite overlays are added to create numerous more 3-dimensional designs, including crossbucks, full vertical panels and more. They are upward-acting like any standard garage door.



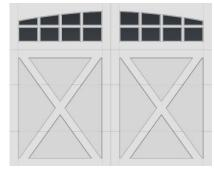
8' x 7' Pricing for Coachman Doors with Clear DSB Windows*

| Model | scription Per Door (Price x 2) E | s Price |
|-------|---|------------|
| CD21 | e base door, r-value = 6.5 \$3,075 \$6,150 \$ | 70 \$7,320 |
| CG21 | se door, r-value = 9.0 \$3,250 \$6,500 \$ | 70 \$7,670 |
| CGU21 | ase door, r-value = 18.4 \$3,600 \$7,200 \$ | 70 \$8,370 |
| | 7 7 7 | |

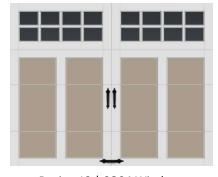
Different overlay designs have different model numbers. Prices do not change.

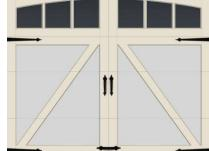
Total Job Price ^

Clopay 4-Layer Coachman Collection Sample Looks



Design 21 | Arch4 Windows





Design 22 | Arch13 Windows

Design 12 | SQ24 Windows


^{*}Prices on polyurethane doors w/ windows on this page include upgraded double-pane insulated glass:)

Call either number (they both go to the same office)

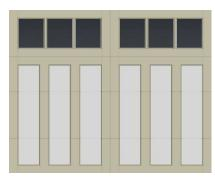
Clopay 4-Layer Coachman Collection Sample Looks, Continued



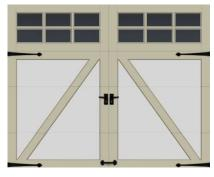
Design 12 | SQ23 Windows



Design 11 | REC14 Windows



Design 13 | REC13 Windows



Design 22 | SQ23 Windows



Design 21 | SQ24 Windows



Design 12 | Arch1 Windows

For more design options, visit:

http://www.doorsdoneright.net/carriage-house-overlay/

8' x 7' Pricing for Coachman Doors Without Windows

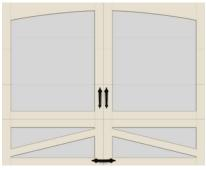
| Door Model | Description | Per Door | Subtotal (Price x 2) | Openers, Extras | Total Job Price |
|---------------|--|----------|-------------------------|--------------------|--------------------|
| CD21 | 1-3/8" thick, polystyrene base door, r-value = 6.5 | \$2,725 | \$5,450 | \$1,170 | \$6,620 |
| CG21 | 2" thick, polystyrene base door, r-value = 9.0 | \$2,875 | \$5,750 | \$1,170 | \$6,920 |
| CGU21 | 2" thick, polyurethane base door, r-value = 18.4 | \$3,100 | \$6,200 | \$1,170 | \$7,370 |

Different overlay designs have different model numbers. Prices do not change.

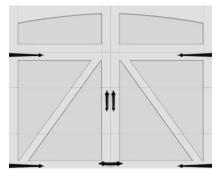
Total Job Price ^



Design 12 | Solid Top11



Design 34 | Solid Arch Top



Design 22 | Solid Arch Top

Questions about r-values? Visit:



Call either number (they both go to the same office)

CHI Brand Overlay Carriage House Doors

4-Layer (Steel + Insulation + Steel + Overlay) Carriage Doors

K-value

10.29-17.54

Nicer in some ways than the Clopay Coachman doors (which we always considered to be the gold standard of overlay doors), and at a better price. The overlays on these doors are not hollow, which we think is awesome. The fact that the overlays are thicker and have a more plain edge give these doors a somewhat more "rustic" look than the Coachman's more refined detailing.



8' x 7' Pricing: CHI Overlay Carriage House Doors w/ Windows*

| Door | Description | Per Door | Per Door | Subtotal | Openers, | Total Job |
|----------|---|----------|-------------|----------|----------|-----------|
| Model | Description | | (Price x 2) | Extras | Price | |
| 5334 | 2" thick, polystyrene insulation, r-value = 10.29 | \$3,200 | \$6,400 | \$1,170 | \$7,570 | |
| 5634 | 2" thick, polyurethane insulation, r-value = 17.54 | \$3,425 | \$6,850 | \$1,170 | \$8,020 | |
| Differer | Different designs have different model numbers. Prices do not change. | | | | ce ^ | |

CHI Overlay Carriage House Doors w/ Windows Sample Looks







Design 34 | Plain Windows

Design 32 | Stockton Windows

Design 33A | Arched Stockton

^{*}Prices on polyurethane doors w/ windows on this page include upgraded double-pane insulated glass:)



Call either number (they both go to the same office)

CHI 3-Layer Skyline Flush and Planks Garage Doors

3-Layer (Steel + Insulation + Steel) Flush or Ribbed Garage Doors

10.29-17.54

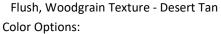
3-layer (steel + insulation + steel) modern steel garage doors present a durable, attractive and energy efficient way to match your garage door to your home's modern or contemporary exterior. Available in a wide variety of colors, including CHI's Plank Accents woodtone finish, two section textures (flush woodgrain or planks (grooved) woodgrain) and near-countless window layout possibilities, these doors are a smart way nail the modern look you're going for while staying in your budget.



8' x 7' 3-Layer Modern CHI Doors, No Windows, Standard Colors

| Door Model | Description | Per Door | Subtotal (Price x 2) | Openers, Extras | Total Job Price |
|---------------|--|----------|-------------------------|--------------------|--------------------|
| 2147 | 2" thick, polystyrene insulation, r-value = 10.29 | \$1,400 | \$2,800 | \$1,170 | \$3,970 |
| 2148 | 2" thick, polyurethane insulation, r-value = 17.54 | \$1,650 | \$3,300 | \$1,170 | \$4,470 |


Planks panel designs have different model numbers. Prices do not change.



Flush, Woodgrain Texture - Graphite

Planks, Woodgrain Texture - White

Total Job Price





Call either number (they both go to the same office)

8' x 7' 3-Layer Modern CHI Doors, No Windows, Planks Accents Woodtones

| Door | Description Per Door | | Subtotal | Openers, | Total Job |
|--------|--|----------|-------------|----------|-----------|
| Model | Description | Pel Dool | (Price x 2) | Extras | Price |
| 2347 2 | 2" thick, polystyrene insulation, r-value = 10.29 | \$1,900 | \$3,800 | \$1,170 | \$4,970 |
| 2348 2 | 2" thick, polyurethane insulation, r-value = 17.54 | \$2,100 | \$4,200 | \$1,170 | \$5,370 |

Total Job Price







Cedar Planks Accents Woodtone


Carbon Oak Planks Accents Woodtone Dark Oak Planks Accents Woodtone



8' x 7' 3-Layer Modern CHI Doors, 4 Long Panel Windows, Standard Colors*

| Door Model | Description | Per Door | Subto (Price | | Openers, Extras | Total Job Price |
|---|--|----------|-----------------|----|--------------------|--------------------|
| 2147 | 2" thick, polystyrene insulation, r-value = 10.29 | \$2,050 | \$4,10 | 00 | \$1,170 | \$5,270 |
| 2148 | 2" thick, polyurethane insulation, r-value = 17.54 | \$2,500 | \$5,00 | 00 | \$1,170 | \$6,170 |
| Planks panel designs have different model numbers. Prices do not change. Total Job Price | | | | | | ce ^ |







White Flush w/ Vertical Windows

Black Flush w/ Vertical Windows

Gray Planks w/ Short Vertical Windows

Notes on Price Table Directly Above:

Prices listed include 1 vertical column of tinted, obscure or clear glass. Other glass options are available. Model 2148 pricing includes double-pane insulated glass. Model 2147 pricing includes single-pane glass. Black window frames are available w/ any color door. Please specify black frames or color-matched frames. Short panel windows cost less than long panel windows, so pricing will be lower than listed in table above.



Call either number (they both go to the same office)

8' x 7' 3-Layer Planks Accents Woodtone CHI Doors, Long Panel Windows

| Door | Description | Per Door | Per Door | Subtotal | Openers, | Total Job | |
|-------|--|----------|-------------|----------|----------|-----------|--|
| Model | Description | Pel Dool | (Price x 2) | Extras | Price | | |
| 2347 | 2" thick, polystyrene insulation, r-value = 10.29 | \$2,550 | \$5,100 | \$1,170 | \$6,270 | | |
| 2348 | 2" thick, polyurethane insulation, r-value = 17.54 | \$2,950 | \$5,900 | \$1,170 | \$7,070 | | |
| | Total Job Price ^ | | | | | | |





Cedar | Long Panel | Black Frames

Driftwood | Long Panel | Black Frames

Natural Oak | Short Panel

Notes on Price Table Directly Above:

Prices listed include 1 vertical column of tinted, obscure or clear glass. Other glass options are available. Model 2348 pricing includes double-pane insulated glass. Model 2347 pricing includes single-pane glass. Black window frames are available in all colors. Please specify if you want black frames or color-matched frames. Short panel windows cost less than long panel windows, so pricing will be lower than specified in table above.

For More Info, Design Options, Details, View the Brochure:

www.doorsdoneright.net/wp-content/uploads/2022/03/CHI-Contemporary-Collection.pdf

To See What These Doors Look Like in Real Life, Visit:

www.doorsdoneright.net/installs

Questions about r-values? Visit:

www.doorsdoneright.net/r


Planks and Skyline Flush GLASS

Interested in a different opener or adding one? Visit:

The last page of this catalog, or: www.doorsdoneright.net/new-garage-door-openers/









Call either number (they both go to the same office)

Clopay Avante AX Aluminum-and-Glass Garage Doors

Aluminum Frame Garage Doors with Glass Panels

R-valu

Varies

Transform your home's appearance with the modern look of a glass and aluminum garage door. The Clopay® AVANTE™ collection gives you the opportunity to customize a new garage door for your home. Access the beauty of natural light during the day, and return home to a warm glow at night. Different window options allow you to choose the right degree of natural light for your home and privacy needs. You can even add a splash of color by choosing aluminum panels to match your favorite frame



8' x 7' Pricing On Clopay Avante AX Doors in Premium Colors*

| Door | Description | Day Daay | Subtotal | Openers, | Total Job |
|-------|--|----------|-------------|----------|-----------|
| Model | Description | Per Door | (Price x 2) | Extras | Price |
| AX | With 1/8" (single-pane) clear tempered glass | \$3,525 | \$7,050 | \$1,170 | \$8,220 |
| AX | With 1/8" (single-pane) frosted tempered glass | \$4,475 | \$8,950 | \$1,170 | \$10,120 |
| AX | With 1/2" (double-pane) clear tempered glass | \$4,775 | \$9,550 | \$1,170 | \$10,720 |
| AX | With 1/2" (double-pane) frosted tempered glass | \$6,500 | \$13,000 | \$1,170 | \$14,170 |

^{*}Premium colors are black anodized, bronze anodized, dark bronze anodized

Total Job Price ^

Avante AX Doors in Premium Colors Sample Looks



Black Anodized Bronze Anodized Dark Bronze Anodized



Call either number (they both go to the same office)

Clopay Avante AX Aluminum-and-Glass Garage Doors, Continued

8' x 7' Pricing On Clopay Avante AX Doors in Standard Colors*

| Door | Description | Per Door | Subtotal | Openers, | Total Job |
|---|--|----------|------------------|----------|-----------|
| Model | Description | | (Price x 2) | Extras | Price |
| AX | With 1/8" (single-pane) clear tempered glass | \$3,400 | \$6,800 | \$1,170 | \$7,970 |
| AX | th 1/8" (single-pane) frosted tempered glass \$4,350 \$8,700 \$1,170 | | \$9,870 | | |
| AX | With 1/2" (double-pane) clear tempered glass \$4,650 \$9,300 \$1,170 \$1 | | | | \$10,470 |
| AX | With 1/2" (double-pane) frosted tempered glass | \$6,375 | \$12,750 \$1,170 | | \$13,920 |
| *Standard colors: clear aluminum anodized or painted white, bronze or chocolate Total Job Price ^ | | | | | |

Avante AX Doors in Standard Colors Sample Looks



Aluminum Anodized

Bronze (Painted)



White (Painted)

For more info: http://www.doorsdoneright.net/aluminum-and-glass-garage-doors/



Call either number (they both go to the same office)

The Best Options in Openers. Prices Include Expert Installation.

| | Lettinete: | | and the same | CHAMBERLIN | Сняпівані, ли |
|--|-------------------------------------|---------------------------------------|-----------------------------------|-------------------------------------|--|
| Brand | Liftmaster | Liftmaster | Liftmaster | Chamberlain | Chamberlain |
| Model | 87504 | 84505R | 8365W | B4505T | D2101C |
| Home Depot Price | \$738 | \$703 - | \$510 - | Varies | Varies |
| Doors Done Right Fully Installed Price | \$635 | \$585 | \$485 | \$425 | \$375 |
| If it was a car it would be a: | Tesla Model S | Lexus LS | Toyota Camry | Kia Optima | Barbie Car (: |
| Why we choose that car: | Feature-Rich, DC Motor, Advanced | Smooth, Durable, Excellent Quality | Great Mid-Range Value, Durable | Cost-Effective, OK Quality Level | Very Basic, Ok for Short- to Mid-Term |
| Our Quality Assessment | High Quality | High Quality | High Quality | Mid-Quality | Low-Mid Quality |
| Drive Type | Quiet Belt | Quiet Belt | Rugged Chain | Quiet Belt | Rugged Chain |
| Lighting Level | Corner-to-Corner Built-In LED | Built-In LED on 2 Sides | Takes 2 Bulbs Up to 100W Each | Takes 2 Bulbs Up to 100W Each | Takes 1 Bulb Up to 100W |
| Built-In myQ Phone App | ✓ | ~ | ~ | ~ | |
| Lock Switch on Wall Button | ~ | ✓ | ~ | ~ | |
| Built-In LED Lights | \ | ✓ | | İ | |
| Camera | > | > | | | |
| Battery Backup | / | | | į. | |
| Motion-Activated Lights | \ | | | į. | |
| Timer-To-Close | > | | | | |
| Motor Warranty | Lifetime | Lifetime | Lifetime | Lifetime | 6 Year |
| Belt/Chain Warranty | Liftetime | Liftetime | 1 Year | Liftetime | 1 Year |
| Parts Warranty | 5 Year | 1 Year | 1 Year | 5 Year | 1 Year |
| Accessory/Battery Warranty | 1 Year | 1 Year | 1 Year | 1 Year | 1 Year |
| Install Labor Warranty | 2-Year | 2-Year | 2-Year | 2-Year | 2-Year |
| Repair Labor Warranty (No-Cost Covered-Parts Replacement) | 2-Year | 2-Year | 2-Year | None None | |
| Qty We Try To Stock Each Truck | 2 | 2 | 2 | 1 | 1 |

All Openers Are Priced with 1 Remote and No Keypad.* Home Depot prices from 2/8/23. See screenshots at doorsdoneright.net/hd

Optional Extras

| Additional 3-Button Remote | \$10 Extra Long Rail for Doors Over 8' High (Liftmaster) | | \$40 |
|----------------------------|--|---|------|
| Wireless Keypad | \$40 | Extra Long Rail for Doors Over 8' High (Chamberlain) | \$60 |

^{*}All openers are priced with 1 remote and no keypad. This is regardless of what comes in the box. We do this in good faith to make model comparison simpler and because not everyone needs all of the extra accessories that come with some openers, especially when buying multiple openers. Our prices above are discounted to reflect our "buy-back" of those items. Add additional remotes and keypads a-la-carte from the Optional Extras chart above.



Call either number (they both go to the same office)

Other Door Options

These doors might not be our preferred doors in each category, but in many instances, a different door might make a lot of sense.

| | Total Job Price = 2 Doors, Openers, Extras | | | |
|------------|--|-----------|----------|------------|
| | Per Door | Total Job | Per Door | Total Job |
| Door Model | No | Price No | With | Price With |
| | Windows | Windows | Windows | Windows |

Steel Raised Panel Doors - Standard Colors

| 1-Layer Steel Raised Panel Doors (Steel) | | | | |
|---|---------|---------|---------|---------|
| Clopay Traditional Panel T50S (short) or T50L (long) | \$1,000 | \$3,170 | \$1,200 | \$3,570 |
| Amarr Lincoln 1000 - long or short panel | \$1,025 | \$3,220 | \$1,225 | \$3,620 |
| Amarr Heritage 1000 - heavy gauge - long or short panel | \$1,075 | \$3,320 | \$1,275 | \$3,720 |
| 2-Layer Steel Raised Panel Doors (Steel + Insulation) | | | | |
| Clopay Traditional Panel T52S (Short), T52L (Long) - R = 6.3 | \$1,150 | \$3,470 | \$1,350 | \$3,870 |
| Amarr Lincoln 2000 - long or short panel - R = 6.64 | \$1,200 | \$3,570 | \$1,475 | \$4,120 |
| Amarr Heritage 2000 - long, short panel (heavy gauge) | \$1,250 | \$3,670 | \$1,525 | \$4,220 |
| 3-Layer Steel Raised Panel Doors (Steel + Insulation + Steel) | | | | |
| CHI 2283 (short) or 4283 (long) - 2" Polystyrene - R = 9.65 | \$1,325 | \$3,820 | \$1,600 | \$4,370 |
| Amarr Lincoln 3138 - 1-3/8" Polystyrene - R = 6.48 | \$1,350 | \$3,870 | \$1,575 | \$4,320 |
| Amarr Heritage 3000 - 2" Polystyrene - R = 9.05 | \$1,400 | \$3,970 | \$1,625 | \$4,420 |
| CHI 2216 (short), 4216 (long) - 2" Polyurethane - R = 17.19 | \$1,550 | \$4,270 | \$1,875 | \$4,920 |

Stamped Steel Carriage House Garage Doors - Standard Colors

| 1-Layer (Steel) Stamped Steel Carriage House Doors | | | | | | |
|---|---------|---------|---------|---------|--|--|
| Clopay GD5S (short), GD5L (long) Beadboard | \$1,100 | \$3,370 | \$1,375 | \$3,920 | | |
| 2-Layer (Steel + Insulation) Stamped Steel Carriage House Doors | | | | | | |
| Clopay GD5SV (short), GD5LV (long) Beadboard - R = 6.3 | \$1,225 | \$3,620 | \$1,500 | \$4,170 | | |
| 3-Layer (Steel + Insulation + Steel) Stamped Steel Carriage House Doors | | | | | | |
| CHI 5283 (short), 5983 (long) - 2" Polystyrene - R = 9.65 | \$1,450 | \$4,070 | \$1,725 | \$4,620 | | |
| CHI 5216 (short), 5916 (long) - 2" Polyurethane - R = 16.55 | \$1,700 | \$4,570 | \$2,075 | \$5,320 | | |

Questions about r-values? Visit:

www.doorsdoneright.net/r

Questions about 1-layer, 2-layer and 3-layer doors? Visit:

www.doorsdoneright.net/layers

To See What These Doors Look Like in Real Life, Visit:

www.doorsdoneright.net/installs

To See Subtle Design Differences in the Raised Panels Doors on This Page, Visit: www.doorsdoneright.net/panels

^{*}Prices on polyurethane doors w/ windows on this page include upgraded double-pane insulated glass:)